SIEMENS



SIMOTICS S-1FK7 Servomotors

Compact Synchronous Motors for Motion Control Applications

Motors



SIMOTICS Motors for Motion Control Tasks

The right motor for every motion control task

SIMOTICS motors – The right solution for every drive task

Synchronous or asynchronous, with or without a gear unit. When you want the optimum motor for your motion control application, Siemens is the right contact partner for you. We offer the widest range of products worldwide – comprising servomotors, main motors, linear motors and torque motors, as well as motor spindles – impressing customers with their dynamic response and precision.

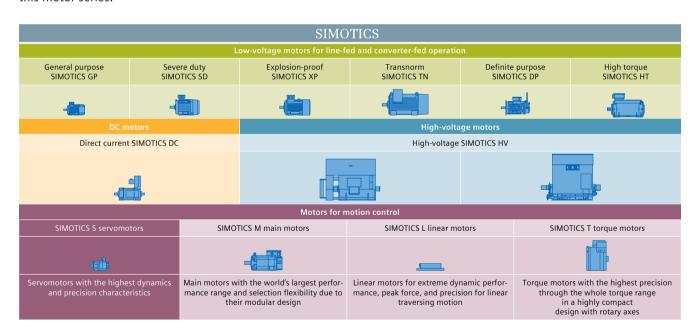
The requirements for a SIMOTICS servomotor

With the servomotors, Siemens offers a range of synchronous motors that are specially tailored to the requirements of motion control applications.

Excellent dynamic characteristics, high overload capability, compact construction and a high level of ruggedness as well as easy handling are the core characteristics of this motor series.

SIMOTICS S-1FK7 highlights

- Static torques from 0.18 to 48 Nm
- Rated speeds up to 6000 rpm
- Different inertia versions:Standard, High Dynamic, High Inertia
- Up to triple overload capacity
- 10 days delivery time for preferred types
- Innovative encoder system supports quick and easy encoder replacement
- Rotatable connectors with quick-release locks ease connection and cable routing in all mounting positions
- IP64 or IP65 (IP67 as an option for shaft bushing)
- With a choice of absolute encoder, incremental encoder, resolver
- System interface DRIVE-CLiQ to SINAMICS S110 and SINAMICS S120 drive systems with electronic rating plate
- Optionally available with planetary gear, helical gear, bevel gear, offset-shaft and worm gear units



Overview of the full SIMOTICS motor portfolio

SIMOTICS – The broadest motor portfolio worldwide. From low-voltage motors, through motors for motion control tasks, all the way to DC and high-voltage motors. With a wide range of performance categories and sizes, you are certain to find the right answer for your specific requirements.


The proven standard for motion control tasks

Overview

Available in the torque range from 0.18 to 48 Nm, SIMOTICS S-1FK7 motors are the first choice when motion control applications must be resolved easily and economically.

SIMOTICS S-1FK7 motors are naturally cooled and have a very rugged design with degree of protection IP64 or IP65 (shaft exit optionally IP67).

Because of their cross profile, the motors are quick and easy to install. The new mechanically decoupled encoder system has improved the ruggedness of the system and allows an encoder to be replaced in the shortest possible time. These advantages reduce installation and servicing times considerably.



The proven standard for motion control tasks

Motor features

Our permanent-magnet SIMOTICS S-1FK7 synchronous motors are available in three versions and thus always provide the fitting solution to your requirements:

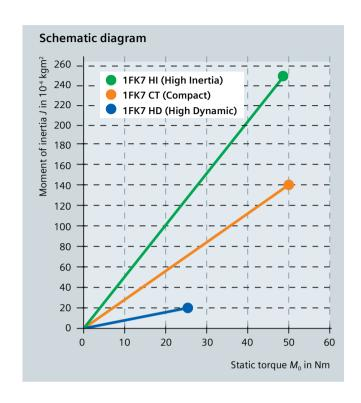
- SIMOTICS S-1FK7 CT motors (Compact): characterized by their small size and therefore ideally suited to applications in which the installation space is a decisive factor
- SIMOTICS S-1FK7 HD motors (High Dynamic): are characterized by their extremely low inertia and are used in applications with very high requirements in terms of dynamics.
- SIMOTICS S-1FK7 HI motors (High Inertia): are characterized by their high rotor inertia and are designed for use in feed axes with high or variable load inertia.


Application area

The three different motor designs (Compact, High Inertia and High Dynamic) ensure that SIMOTICS S-1FK7 motors are universally applicable.

In combination with the SINAMICS S drive system, a solution that is found in many motion control applications, such as:

- Robots and handling systems
- Wood, glass, ceramics and stone working machines
- Packaging, plastics and textile machines
- Printing machines
- Auxiliary axes of any type





The naturally cooled SIMOTICS S-1FK7 servomotors are ideally suited to highly dynamic and high precision motion sequences. A choice of three versions is available according to the requirements for dynamic response, control response, accuracy and compactness – also in combination with gear units.

Always the right choice for your application



Torque ranges of the preferred types





SIMOTICS S-1FK7 CT
Compact – for universal application

SIMOTICS S-1FK7 compact motors offer high power density within extremely compact dimensions and are, therefore, the ideal solution for numerous applications. Because of their short overall length, they are predestined to be installed in tight spaces. Their compactness makes them the standard motor in the torque range from 0.18 to 48 Nm. They make motion control axes exceptionally dynamic – thanks to their high overload capability. A motor spectrum is available that comprises 22 types with 7 shaft heights and rated speeds up to 6000 rpm.

To offer quick delivery of the most commonly used SIMOTICS S-1FK7 motors, we are able to deliver a carefully selected range of our motors within 10 working days. The preferred variants for this delivery time are as follows:

- · With and without brake
- 20-bit multiturn encoder or 20-bit single-turn encoder
- Shaft extension with or without parallel key
- IP65 degree of protection

(please refer to page 8 for a detailed selection)

SIMOTICS S-1FK7 HD High Dynamic – for maximum acceleration

SIMOTICS S-1FK7 High Dynamic motors are distinguished by a high overload capability as well as low inertia. Thereby, they reach an extremely high acceleration capacity. The SIMOTICS S-1FK7 High Dynamic motors are especially suitable for applications with very short cycle times, e.g. in packaging machines. 14 types are available with a torque range from 1.3 to 28 Nm and rated speeds up to 6000 rpm.

SIMOTICS S-1FK7 HI High Inertia – for rugged closed-loop control

SIMOTICS S-1FK7 High Inertia motors have a higher rotor inertia than the compact version. With high load inertias, the increased rotor moment of inertia provides for a comfortable control response. The controller default settings are sufficient to ensure a good surface quality on the workpiece when the motor is employed on feed axes with high or variable load inertia. There is a choice of 13 types with 4 shaft heights with torques from 3 to 48 Nm and rated speeds up to 6000 rpm.


The proven standard for motion control tasks

Flexible adaptation

SIMOTICS S-1FK7 motors can be perfectly adapted to every application case due to numerous variants and options.

- Single and multiturn encoders in different designs as well as resolvers for SINAMICS drive systems, as well as with EnDat, analog or resolver interfaces
- Optionally with brake
- Degrees of protection IP64, IP65, flange seal to IP67
- Alternative shaft geometry (diameter and length)
- Shaft extension with or without parallel key
- Special colors
- Variant for hazardous areas for dust and gas: Ex-Zone 2 and 22
- Variant with increased resistance to chemicals e.g. to cleaning fluids and disinfectants certified by ECOLAB
- For combination with a wide range of gear units.
- For delivery as a compact planetary geared motor unit with high efficiency. SP+ planetary gear units are available that are ideally suited for high positioning accuracy and highly dynamic cyclic operation, as well as LP+ planetary gear units mounted directly or via a coupling for economical servo engineering.
- For delivery as servo-geared motors with spur, bevel, parallel shaft, or worm gear units.

The type range comprises helical geared motors with 9 gear unit sizes, parallel shaft geared motors with 5 gear unit sizes, bevel geared motors with 8 gear unit sizes and worm geared motors with 5 gear unit sizes.



SIMOTICS S-1FK7 motors with LP+ planetary gear box

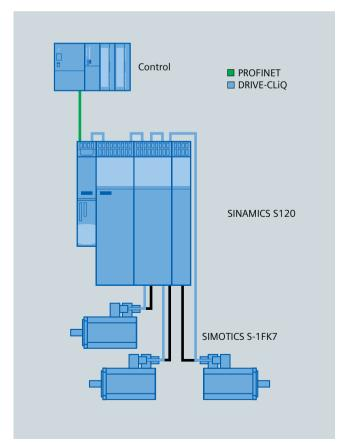
Perfect interaction with the SINAMICS S110 and SINAMICS S120 drive systems

During development of the SIMOTICS S-1FK7 motors, particular attention was paid to optimum interoperability with the SINAMICS S110 and SINAMICS S120 drive systems.

The perfectly matched power components, electronic rating plate, and motor connection via the DRIVE-CLiQ system interface ensure fast commissioning and smooth operation.

The field weakening function expands the usable speed range of the motors.

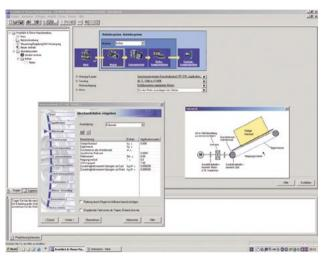
Preassembled MOTION-CONNECT signal and power cables support the easy and error-free connection of components.



Integrating SIMOTICS S-1FK7 motors in the SINAMICS S120 drive system

User-friendly tools for dimensioning and design

Configuration tool SIZER for Siemens Drives



SIZER: Confident dimensioning of motors with the motor wizard

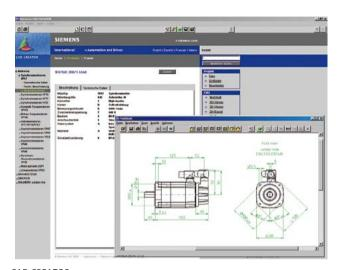
SIMOTICS S-1FK7 motors are dimensioned easily and reliably using the configuration tool SIZER for Siemens Drives.

SIZER guides the user directly to the right motor on the basis of the entered mechanical data and process data for the application. In addition to the electrical data of the motor, SIZER also provides an interface to CAD CREATOR, the tool for dimension sheets and CAD data for simple mechanical integration of the motor.

For further information on the configuration tool SIZER for Siemens Drives, visit:

www.siemens.com/sizer

CAD CREATOR - for dimension sheet and 2D/3D CAD data



CAD CREATOR:
Easy and fast access to dimension sheets and CAD data

Using the tool CAD CREATOR, dimension sheets and CAD data for SIMOTICS S-1FK7 motors can be generated quickly and easily to be used, for example, in the design and equipment documentation.

CAD CREATOR is included in the scope of supply of SIZER, or is available separately online or on DVD. For further information, visit:

www.siemens.com/cad-creator

More information can be found on the Internet at: www.siemens.com/industrymall

SIMOTICS S-1FK7 for 300 V DC link voltage

SIMOTICS S-1FK7 servo motors, naturally cooled	Shaft height	Rated speed	Static torque	Stall current	Rated torque	Rated current	Rotor moment of inertia without brake	Convert Rated output current	er SINAMICS S120 Motor Module Booksize format *)	
31	SH	n _{rated}	$\Delta \ddot{T} = 100 \text{ K}$ Nm	$\Delta T = 100 \text{ K}$	M _{rated} Nm	I _{rated}	J kgm²	I _{rated}		
SIMOTICS S-1FK7 CT (Compact)										
			0.40	0.05	0.00	0.5	0.0064	0.0	CCI 2420 47542 0442	
1FK7011-5AK2	20	6,000	0.18	0.85	0.08	0.5	0.0064	0.9	6SL3120-1TE13-0AA3	
1FK7015-5AK2	20	6,000	0.35	0.85	0.16	0.5	0.083	0.9	6SL3120-1TE13-0AA3	
1FK7022-5AK2	28	6,000	0.85	1.8	0.6	1.4	0.28	2.3	6SL3120-1TE13-0AA3	
1FK7032-2AF2	36	3,000	1.15	1.7	1.0	1.6	0.65	2.3	6SL3210-1SB12-3UA3	
1FK7034-2AF2	36	3,000	1.6	1.9	1.45	1.8	0.9	2.3	6SL3210-1SB12-3UA3	
1FK7042-2AF2	48	3,000	3	3.95	2.6	3.5	2.9	3.9	6SL3210-1SB14-0UA3	
SIMOTICS S-1FK7 HD (High Dynamic)										
1FK7033-4CF2	36	3,000	1.3	2.1	1.2	2.05	0.25	2.3	6SL3210-1SB12-3UA3	
1FK7043-4CF2	48	3,000	3.3	3.9	3	3.7	1	3.9	6SL3210-1SB14-0UA3	

SIMOTICS S-1FK7 for 600 V DC link voltage

SIMOTICS S-1FK7								Convert	er
servo motors, naturally cooled	Shaft height	Rated speed	Static torque	Stall current	Rated torque	Rated current	Rotor- moment	Rated output	SINAMICS S120 Motor Module
naturally cooled	riegrit	speed	torque	current	torque	current	of inertia	current	Booksize format *)
Typo			M	1			without brake		
Type		n_{rated}	M_0 $\Delta T = 100 \text{ K}$	$\Delta T = 100 \text{ K}$	M_{rated}	I _{rated}	J	I _{rated}	
	SH	rpm	Nm	Α	Nm	A	kgm²	A	
SIMOTICS S-1FK7 CT			0.40	4.5	0.00	0.05	0.064	2	CCL 2420 4TE42 0442
1FK7011-5AK7 1FK7015-5AK7	20 20	6,000 6,000	0.18 0.35	1.5 1.5	0.08 0.16	0.85 0.85	0.064 0.083	3	6SL3120-1TE13-0AA3 6SL3120-1TE13-0AA3
1FK7022-5AK7**)	28	6,000	0.85	1.8	0.6	1.4	0.28	3	6SL3120-1TE13-0AA3
1FK7032-2AK7**)	36	6,000	1.15	1.7	0.8	1.3	0.65	3	6SL3120-1TE13-0AA3
1FK7034-2AK7 1FK7040-2AK7	36 48	6,000 6,000	1.6 1.6	1.9 2.35	1.1	1.3 1.85	0.9 1.6	3	6SL3120-1TE13-0AA3 6SL3120-1TE13-0AA3
1FK7042-2AC7	48	2,000	3	1.6	2.8	1.55	2.9	3	6SL3120-1TE13-0AA3
1FK7042-2AF7**) 1FK7042-2AK7	48 48	3,000 6,000	3 3	2.2 4.4	2.6 1.5	2 2.5	2.9 2.9	3 5	6SL3120-1TE13-0AA3 6SL3120-1TE15-0AA3
1FK7060-2AC7	63	2.000	6	3.15	5.3	2.95	7.7	5	6SL3120-1TE15-0AA3
1FK7060-2AF7**)	63	3.000	6	4.45	4.7	3.7	7.7	5	6SL3120-1TE15-0AA3
1FK7060-2AH7 1FK7062-2AC7	63 63	4.500 2.000	6 8.5	6.3	3.7 7	4.3 2.65	7.7 11.2	9	6SL3120-1TE21-0AA3 6SL3120-1TE13-0AA3
1FK7062-2AF7	63	3.000	8.5	5.3	6	4	11.2	9	6SL3120-1TE21-0AA3
1FK7062-2AH7 1FK7063-2AC7	63 63	4.500 2.000	8.5 11	8 5.3	3 8.9	3.3 4.4	11.2 14.7	9	6SL3120-1TE21-0AA3 6SL3120-1TE21-0AA3
1FK7063-2AF7**)	63	3.000	11	8	7.3	5.6	14.7	9	6SL3120-1TE21-0AA3
1FK7063-2AH7	63	4.500	11	12	3	3.8	14.7	18	6SL3120-1TE21-8AA3
1FK7080-2AF7 1FK7080-2AH7	80 80	3,000 4,500	8	4.9 7.4	6.8 4.5	4.4 4.8	14.2 14.2	5 9	6SL3120-1TE15-0AA3 6SL3120-1TE21-0AA3
1FK7081-2AC7	80	2,000	12	5	10	4.4	20	5	6SL3120-1TE15-0AA3
1FK7081-2AF7 1FK7081-2AH7	80 80	3,000 4,500	12 12	8.7 13.1	8.7 3.8	6.8 4.9	20 20	9 18	6SL3120-1TE21-0AA3 6SL3120-1TE21-8AA3
1FK7083-2AC7**)	80	2,000	16	7.5	12.5	6.3	26	9	6SL3120-1TE21-0AA3
1FK7083-2AF7	80	3,000	16	10.1	10.5	7.2	26	18	6SL3120-1TE21-8AA3
1FK7083-2AH7 1FK7084-2AC7	80 80	4,500 2,000	16 20	15 8.5	3 15	3.6 6.7	26 32.5	18 9	6SL3120-1TE21-8AA3 6SL3120-1TE21-0AA3
1FK7084-2AF7	80	3,000	20	12.1	10	6.5	32.5	18	6SL3120-1TE21-8AA3
1FK7100-2AC7 1FK7100-2AF7	100 100	2,000 3,000	18 18	8.4 11.1	14.5 12	7.1 8	54 54	9 18	6SL3120-1TE21-0AA3 6SL3120-1TE21-8AA3
1FK7101-2AC7**)	100	2,000	27	12.3	20.5	9.7	79	18	6SL3120-1TE21-8AA3
1FK7101-2AF7 1FK7103-2AC7	100 100	3,000 2,000	27 36	18.8 14.4	15.5 25	11.6 11	79 104	30 18	6SL3120-1TE23-0AA3 6SL3120-1TE21-8AA3
1FK7103-2AC7	100	3,000	36	26	14	11.5	104	30	6SL3120-1TE23-0AA3
1FK7105-2AC7	100	2,000	48	20	37	16	154	30	6SL3120-1TE23-0AA3
1FK7105-2AF7 SIMOTICS S-1FK7 HD	100 (High D	3,000 vnamic)	48	31	26	18	154	45	6SL3120-1TE24-5AA3
1FK7033-4CK7	36	6,000	1.3	2.1	0.9	1.6	0.25	3	6SL3120-1TE13-0AA3
1FK7043-4CH7	48	4,500	3.5	4.1	2.6	3.3	1	5	6SL3120-1TE15-0AA3
1FK7043-4CK7 1FK7044-4CF7	48 48	6,000 3,000	3.5 4.5	5.6 4	2 3.7	3.5 3.45	1 1.26	9 5	6SL3120-1TE21-0AA3 6SL3120-1TE15-0AA3
1FK7044-4CH7	48	4,500	4.5	5.4	3	3.9	1.26	9	6SL3120-1TE21-0AA3
1FK7061-4CF7 1FK7061-4CH7	63 63	3,000 4,500	6.4 6.4	6.1 8.7	5.4 4.3	5.3 6.2	4.1 4.1	9	6SL3120-1TE21-0AA3 6SL3120-1TE21-0AA3
1FK7064-4CC7	63	2,000	12	8.1	10	7.1	7.5	9	6SL3120-1TE21-0AA3
1FK7064-4CF7 1FK7064-4CH7	63	3,000	12	10.8	8	7.6 7	7.5 7.5	18	6SL3120-1TE21-8AA3
1FK7085-4CH7	63 80	4,500 2,000	12 22	15 13.5	5 15	7	7.5 22	18 18	6SL3120-1TE21-8AA3 6SL3120-1TE21-8AA3
1FK7085-4CF7	80	3,000	22	22	6.5	7	22	30	6SL3120-1TE23-0AA3
1FK7086-4CC7 1FK7086-4CF7	80 80	2,000 3,000	28 28	13.2 21.5	18 6.5	9 5.7	22 22	18 30	6SL3120-1TE21-8AA3 6SL3120-1TE23-0AA3
SIMOTICS S-1FK7 HI	(High Ine	ertia)							
1FK7042-3BK7	48	6,000	3	4.4	1.5	2.5	5.1	5	6SL3120-1TE15-0AA3
1FK7060-3BF7 1FK7062-3BF7	63 63	3,000 3,000	6 8.5	4.45 5.3	4.7 6	3.7 4	12.5 23.5	5 9	6SL3120-1TE15-0AA3 6SL3120-1TE21-0AA3
1FK7081-3BF7	80	3,000	12	8.7	8.7	6.8	49	9	6SL3120-1TE21-0AA3
1FK7084-3BC7	80	2,000	20	8.5	15	6.7	99	9	6SL3120-1TE21-0AA3
1FK7084-3BF7 1FK7100-3BC7	80 100	3,000 2,000	20 18	12.1 8.4	10 14.5	6.5 7.1	99 87	18 9	6SL3120-1TE21-8AA3 6SL3120-1TE21-0AA3
1FK7101-3BC7	100	2,000	27	12.3	20.5	9.7	127	18	6SL3120-1TE21-8AA3
1FK7101-3BF7 1FK7103-3BC7	100 100	3,000 2,000	27 36	18.8 14.4	15.5 25	11.6 11	127 168	18 18	6SL3120-1TE21-8AA3 6SL3120-1TE21-0AA3
1FK7103-3BF7	100	3,000	36	26	14	11.5	168	30	6SL3120-1TE23-0AA3
1FK7105-3BC7	100	2,000	48	20	37	16	249	30	6SL3120-1TE23-0AA3

Siemens AG Industry Sector Drive Technologies Division Motion Control Systems Postfach 31 80 91050 ERLANGEN GERMANY Subject to change without prior notice Article No.: 6ZB5711-0AT02-0AA3 E.9114.24.VKT / Dispo 18401 BR 1113 2. SB 8 En Printed in Germany © Siemens AG 2013 The information provided in this brochure contains merely general descriptions or characteristics of performance which in case of actual use do not always apply as described or which may change as a result of further development of the products. An obligation to provide the respective characteristics shall only exist if expressly agreed in the terms of contract. Availability and technical specifications are subject to change without notice.

All product designations may be trademarks or product names of Siemens AG or supplier companies whose use by third parties for their own purposes could violate the rights of the owners.

*) For further Power/Motor Modules for SINAMICS 5110/5120 see Catalogs PM 21, NC 61 or SIZER for Siemens Drives configuration tool **) Preferred types with 10 days delivery time ex works (AM20DQI, AS20DQI and AM15DQ can be selected)