



SINAMICS G120C

The compact and versatile converter with optimum functionality

siemens.com/sinamics-g120c

The compact converter series

Packed with powerful functions

A wealth of compelling advantages

The SINAMICS G120C converter is especially compact, delivering high power density: With seven frame sizes, it covers a range of power ratings from 0.55 kW to 132 kW (0.75 hp up to 150 hp).

As true all-rounder, the compact SINAMICS G120C converter can address a wide range of applications – e.g. conveyor belts, mixers, agitators, extruders, pumps, fans, compressors and basic machine handling.

Strong member of the SINAMICS family

The SINAMICS G120C belongs to the SINAMIC family. It offers the ideal drive for every application, which can be intuitively commissioned using standard tools and operated.

Highlights

Compact > for simple installation in the smallest space

Simple commissioning and operation > completely intuitive

Perfect integration > in the automation environment

Leading-edge technology > for higher energy efficiency and safety

Reliable communication > all common bus systems can be used

Power range:	0.55 kW to 132 kW (0.75 hp up to 150 hp)
Voltage range:	3AC 380 V 480 V (–20 % / +10 %) with 50/60 Hz +/- 5 %
Control modes:	V/f (linear, square law, FCC, ECO), vector control without encoder (SLVC)
Communication:	PROFINET, EtherNet/IP, PROFIBUS, USS/Modbus RTU

SINAMICS G120C – new frame sizes open up even more possibilities. Compact, versatile and packed with functions. Available over the complete power range from 0.55 kW to 132 kW.









Frame size FSC 11 kW to



Frame size FSD 22 kW to 45 kW



Frame size FSE 55 kW



Frame size FSF 75 kW to 132 kW

Frame size FSAA 0.55 kW to 2.2 kW

Frame size FSA 3 kW to 4 kW

Frame size FSB 5.5 kW to 7.5 kW

-58 Frame s 11 kW to 18.5 kW

The perfect solution to address countless applications

For a wide range of applications

Much more than compact

SINAMICS G120C is a true all-rounder, combining compactness, high power density and a wide variety of functions to address many applications. Suitable for continuous motion with mid-range performance relating to precisely controlling torque and speed.

Applications at a glance









Pumping, ventilating and compressing

- Centrifugal pumps
- Radial/axial fans
- Compressors

- Belt conveyors
- Roller conveyors
- Chain conveyors
- Treadmills
- Bucket conveyors

- Mills
- Mixers
- Kneaders
- Crushers

- Agitators
- Centrifuges
- Extruders
- Rotary furnaces

	Features	Benefits
Compact	 Frame size FSAA needs up to 30 % less space than equivalent converters Frame size FSD to FSF: especially compact with integrated DC reactor High power density, smaller envelope dimen- sions Side-by-side mounting without derating 	 Compact design that requires little space in the cabinet and reduces the cost for the electrical cabinet Can be used in small control cabinets, close to the machine SINAMICS G120C devices can be mounted next to one another without derating. This saves additional space. Long service life, high reliability Frame sizes FSD to FSF have an integrated DC reactor so that an input reactor is not required
Simple commissioning and operation	 Cloning function using BOP-2, IOP or SD card Optimized parameter set Optimized commissioning Integrated USB port Easy configuration 	 Standard applications can be easily set up with the IOP (Intelligent Operator Panel) using appli- cation-specific wizards Intuitive series commissioning, which reduces cost and saves time Simple and fast software settings Simple handling during commissioning and in operation Simplified commissioning with a common hard- ware configuration for all components. The converter automatically goes online, even be- yond network boundaries (routing/remote maintenance).
Perfect integration	 Fully integrated into the TIA Portal system diagnostics SINAMICS Startdrive – Intuitive converter engineering and perfect interaction with SIMATIC in the Totally Integrated Automation Portal TIA Portal libary concept 	 Shared data management Uniform, end-to-end operating concept Engineering efficiency Consistent, end-to-end control of the drives Coordinated portfolio Integrated safety technology Reliable system diagnostics
Leading-edge technology	 Integrated standard safety feature STO (Safe Torque Off): Prevents the motor from moving unexpectedly and complies with safety standard SIL 2 according to EN 61508 respectively PL d, Cat 3 according to EN ISO 13849. Energy-efficient, encoderless vector control - automatic flux reduction with V/F ECO 	 No external components required – including PROFIsafe – thanks to certified Safe Torque Off safety function (STO) Fully integrated as standard in the converter
Reliable communication	 Frame size FSAA to FSC: PROFINET (PROFIEnergy / PROFISafe), PROFIBUS, USS Modbus RTU, EtherNet/IP Frame size FSD to FSF: PROFINET (PROFIEnergy / PROFISafe / PROFIdrive), EtherNet/IP 	 Uses all of the common bus systems Flexible use and simple plug in Uninterruptible thanks to the optional 24V power supply Increased performance with PROFINET PROFINET profile PROFIsafe: Safety-related communication – open, integrated and proven PROFINET profile PROFIenergy: Communication with energy saving potentials PROFIdrive: Rapid and easy implementation of drive concepts

A customized solution is simply integrated –

thanks to intelligent software

Supported by powerful software tools

SINAMICS G120C converters can be optimally integrated into the existing automation environment. Innovative

software tools help to make the selection, commissioning, and operation as easy and reliable as possible.

Selection

DT Configurator

- Fast product selection and ordering
- The optimum SINAMICS converter is selected to address the specific requirements of the application
- 2D/3D models, operating, instructions, data sheets

siemens.com/dt-configurator

SINAMICS SELECTOR App

- Fast and easy converter selection tool for mobile devices
- Conveniently provides the correct article numbers

siemens.com/sinamics-selector

Commissioning, diagnostics & service

SINAMICS StartDrive / STARTER commissioning software

- Integrated and seamless engineering platform for automation and drive technology
- Intuitive converter engineering and seamless interaction with SIMATIC in the Totally Integrated Automation Portal

siemens.com/startdrive

Panels

- Commissioning and diagnostics directly at the drive
- Using BOP-2, IOP or SD card

SINAMICS ASSISTANT App

- Converts converter frequency (Hz) to the motor speed as setpoint (rpm)
- Fault code analysis (offline)
- Support function

siemens.com/sinamics-assistant







P and the second	
and a second second	
All and the	



Optimally integrated in the automation

Complete motion control solutions

Complete and optimized

With SINAMICS G120C and SIMATIC, Siemens offers comprehensive solutions from a single source for general motion control applications. Through the seamless interaction between SIMATIC controllers and SINAMICS drive technology we can provide you with highly efficient systems.

siemens.com/sinamics-applications

Example for SINAMICS G

Speed control of a G120C (StartDrive) with S7-1200 (TIA Portal) via PROFINET/PROFIBUS DP with Safety Integrated (via terminal) and HMI.

The task:

A SIMATIC S7-1200 (TIA Portal) is to cyclically read/write access SINAMICS G120C process/control data via PROFINET/ PROFIBUS; data transfer is supported by standard function blocks.

Implement a speed-controlled machine axis.

Our solution:

This example shows a SINAMICS G120C PN/G120C DP connected to a SIMATIC S7-1212C. The StartDrive option package is used to configure and integrate the drive into STEP 7.

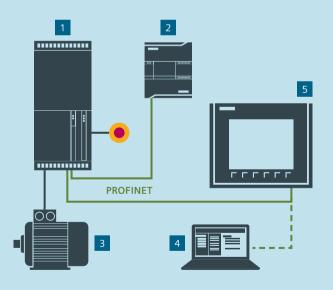
The configuration is uploaded to the drive via EtherNet/IP for the PROFINET version, and via USB for the PROFIBUS version.

With the function blocks used, you can ...

- Operate the drive using its control word and define a speed setpoint
- Read the drive status word and the actual speed, current, torque, fault and alarm values
- Read and write ramp-up and ramp-down time drive parameters (for example)
- Read the fault buffer

Customer benefits:

The controller and drive can be intuitively programmed in the standard way using the TIA Portal.



1 SINAMICS G120C with PROFINET

- 2 SIMATIC S7-1200 CPU 121xC
- **3** SIMOTICS 1LE standard induction motor
- 4 TIA Portal (PG/PC)
- 5 SIMATIC HMI KTP600 Basic Panel

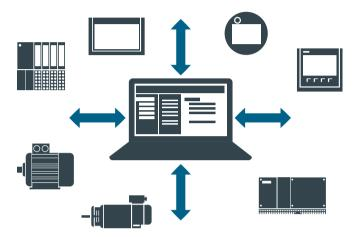
Teamwork for perfect integration

One operating concept and many benefits

The Totally Integrated Automation Portal (TIA Portal) enables digitalized automation to be fully accessed – from digital planning and integrated engineering up to transparent operation.

The TIA Portal can also be used to intuitively integrate SIN-AMICS G120C drives into the automation and commissioned them – a process that is especially fast, convenient, and efficient. This is achieved by using the same operating concepts, and a high degree of user friendliness.

siemens.com/tia siemens.com/startdrive



Feature

- Control
 - > SIMATIC technology objects including online synchronization
 - > DriveLib communication modules
- > Safety Integrated communication module
- > User-defined control via UDTs and F-UDTs
- Drives are fully integrated into the TIA Portal system diagnostics
- Routing across network boundaries
- Parameter download via data block
- GSD script already included in STARTER V4.5
- Use of the TIA Portal library concept
- The SIMATIC Energy Suite an integrated option for TIA Portal

The TIA Portal Info Service

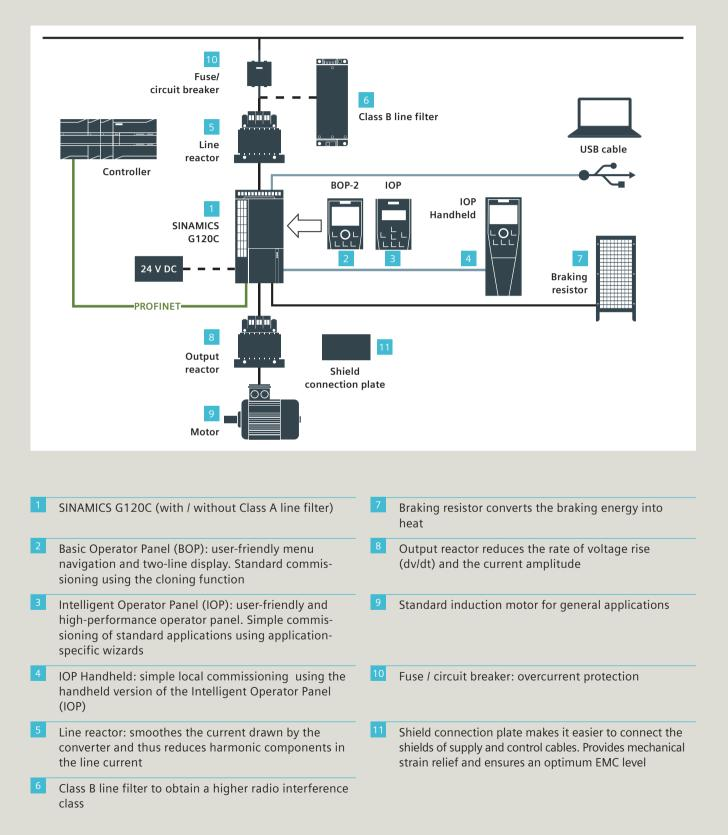
Our TIA Portal Tutorial Center offers a wide range of valuable and detailed information. In addition, we have compiled numerous videos that offer a complete overview of

Benefit

- Efficient engineering by simply controlling the drives – as well as freely selecting the control type
- Drive messages in plain text without requiring any engineering are automatically available in the TIA Portal, control, web server and HMI
- Time-saving as the device can be simply and centrally accessed remote maintenance
- Simplified series commissioning and replacement of parts
- Simple and synchronized telegram configuration between STARTER and the TIA Portal
- The library concept guarantees simple reusability of the converter, including parameter settings and hardware components
- Energy management efficiently combined with the automation to increase energy transparency in production

the general functions and tools of the TIA Portal. siemens.com/tia-portal-tutorial-center

Full range of options



Technical data	
Voltage/frequency	3 AC 380 – 480 V –20 % +10 % with 47/63 Hz +/–5 %
Power range	0.55 – 132 kW/ 0.75 – 150 hp
Overload power	For I _{LO} _out (LO ¹): 150 % for 3 sec., plus 110 % for 57 sec. within a 300 sec. load cycle For I _{HO} _out (HO ²): 200 % for 3 sec., plus 150 % for 57 sec. within a 300 sec. load cycle ³
Degree of protection	IP20/UL open type
Ambient temperature EMC with Class A filter	-10° to 40 °C without derating/up to 60 °C with derating Device fulfills the requirements according to EN 61800-3 Category C3 (industrial low-voltage line supplies) Device complies with the limit values of cable-conducted and radiated interference voltages according to EN 61800-3 Category C2 (public low-voltage grid)
Motor cable lengths	Frame size FSAA:50 m shielded/100 m unshieldedFrame size FSA-FSC:150 m shielded/150 m unshieldedFrame size FSD-FSE:200 m shielded/300 m unshieldedFrame size FSF:300 m shielded/450 m unshielded
Signal inputs/outputs Safety technology	6 DI/ 2 DO/ 1 AI/ 1 AO SIL 2 acc. EN 61508, PL d acc. EN ISO 13849, class 3 acc. EN 60204
Control modes	Vector, V/f, V/f ECO
Energy functions	Energy-saving calculator, energy consumption calculator, automatic flux reduction
Function	Fixed speed setpoint, PID controller, motor holding brake control, free functions blocks
Braking	Integrated braking chopper
Communication	FSAA to FSC available with PROFINET, PROFIBUS, EtherNet/IP, USS/Modbus RTU. FSD to FSF available with PROFINET

kW	Frame size	W (mm)	H (mm)	D (mm)	
0.55 0.75 1.1 1.5 2.2	FSAA	73	173	155	
3 4	FSA		- 196		
5.5 7.5	FSB	100	190	203	
11 15 18.5	FSC	140	295		2.0.
22 30 37 45	FSD	200	472	237	
55	FSE	275	551	237	D
75 90 110 132	FSF	305	708	357	W

¹ LO = Low Overload (continous duty)
 ² HO = High Overload (cyclic duty)
 ³ The continuous output current is not reduced when using the overload capability

STNAMIC	.s G120C -	converter :	s-phase sup	piy voitage	380 - 480 V			SINAMICS G120C – o	ptions
Rated bower P _{L0} 1 (kW)	Rated power P _{L0} 1 (hp)	Output current I _{LO¹_out} (A)	Output current I _{H0²_out} ⁵ (A)	Frame size	Article number Unfiltered Power Modules		Article number Power Modules with integrated Class A line filter ⁴	Article number Class B line filter (footprint) ⁷	Article number Line reactor 3A0 side-mounted
0.55	0.75	1.7	1.3	FSAA	6SL3210-1KE11-8U	2	6SL3210-1KE11-8A 2	6SL3203-0BE17-7BA0	6SL3203-0CE13-2A
0.75	1	2.2	1.7	FSAA	6SL3210-1KE12-3U	2	6SL3210-1KE12-3A 2	6SL3203-0BE17-7BA0	6SL3203-0CE13-2A
1.1	1.5	3.1	2.2	FSAA	6SL3210-1KE13-2U	2	6SL3210-1KE13-2A 2	6SL3203-0BE17-7BA0	6SL3203-0CE13-2A
1.5	2	4.1	3.1	FSAA	6SL3210-1KE14-3U	2	6SL3210-1KE14-3A 2	6SL3203-0BE17-7BA0	6SL3203-0CE21-0A
2.2	3	5.6	4.1	FSAA	6SL3210-1KE15-8U	2	6SL3210-1KE15-8A 2	6SL3203-0BE17-7BA0	6SL3203-0CE21-0A
3	4	7.3	5.6	FSA	6SL3210-1KE17-5U	1	6SL3210-1KE17-5A 1	6SL3203-0BE17-7BA0	6SL3203-0CE21-0A
4	5	8.8	7.3	FSA	6SL3210-1KE18-8U	1	6SL3210-1KE18-8A 1	6SL3203-0BE17-7BA0	6SL3203-0CE21-0A
5.5	7.5	12.5	8.8	FSB	6SL3210-1KE21-3U	1	6SL3210-1KE21-3A 1	6SL3203-0BE21-8BA0	6SL3203-0CE21-8/
7.5	10	16.5	12.5	FSB	6SL3210-1KE21-7U	1	6SL3210-1KE21-7A 1	6SL3203-0BE21-8BA0	6SL3203-0CE21-8/
11	15	25	16.5	FSC	6SL3210-1KE22-6U	1	6SL3210-1KE22-6A 1	6SL3203-0BE23-8BA0	6SL3203-0CE23-8/
15	20	31	25	FSC	6SL3210-1KE23-2U	1	6SL3210-1KE23-2A 1	6SL3203-0BE23-8BA0	6SL3203-0CE23-8/
18.5	25	37	31	FSC	6SL3210-1KE23-8U	1	6SL3210-1KE23-8A 1	6SL3203-0BE23-8BA0	6SL3203-0CE23-8/
22	25	43	37	FSD New ⁶	6SL3210-1KE24-4U	F 1	6SL3210-1KE24-4A F 1		integrated DC cho
30	30	58	43	FSD New ⁶	6SL3210-1KE26-0U	F1	6SL3210-1KE26-0A F 1		integrated DC cho
37	40	68	58	FSD New ⁶	6SL3210-1KE27-0U	F 1	6SL3210-1KE27-0A F 1		integrated DC cho
45	50	82.5	68	FSD New ⁶	6SL3210-1KE28-4U	F1	6SL3210-1KE28-4A F 1		integrated DC cho
55	60	103	83	FSE New ⁶	6SL3210-1KE31-1U	F 1	6SL3210-1KE31-1A F 1		integrated DC cho
75	75	136	103	FSF New ⁶	6SL3210-1KE31-4U	F1	6SL3210-1KE31-4A F 1		integrated DC cho
90	100	164	136	FSF New ⁶	6SL3210-1KE31-7U	F 1	6SL3210-1KE31-7A <mark>F</mark> 1		integrated DC cho
110	110	201	164	FSF New ⁶	6SL3210-1KE32-1U	F1	6SL3210-1KE32-1AF1		integrated DC cho
132	150	237	201	FSF New ⁶	6SL3210-1KE32-4UF	F 1	6SL3210-1KE32-4A F 1		integrated DC cho
			RS4	85 with USS/	Modbus RTU ³ E	В	В		
			S	UB-D with PR	OFIBUS DP ³	Р	Р		
				PROFINET; Et	herNet/IP ³ F	F	F		

Selecting SIMATIC S7-1200 co	ontrollers for SINAMICS G120C		
CPU		Article number	
CPU 1211C	1211 CPU AC/DC/Rly	6ES7 211-1BE40-0XB0	
	1211 CPU DC/DC/DC	6ES7 211-1AE40-0XB0	
	1211 CPU DC/DC/Rly	6ES7 211-1HE40-0XB0	
CPU 1212C	1212 CPU AC/DC/Rly	6ES7 212-1BE40-0XB0	The selected SIMATIC CPU
	1212 CPU DC/DC/DC	6ES7 212-1AE40-0XB0	is only a suggestion.
	1212 CPU DC/DC/Rly	6ES7 212-1HE40-0XB0	For more information please refer to the SIMATIC S7-1200
CPU 1214C	1214 CPU AC/DC/Rly	6ES7 214-1BG40-0XB0	brochure, catalog or web
	1214 CPU DC/DC/DC	6ES7 214-1AG40-0XB0	page:
	1214 CPU DC/DC/Rly	6ES7 214-1HG40-0XB0	siemens.com/
CPU 1215C	1215 CPU AC/DC/Rly	6ES7 215-1BG40-0XB0	simatic-s7-1200
	1215 CPU DC/DC/DC	6ES7 215-1AG40-0XB0	
	1215 CPU DC/DC/Rly	6ES7 215-1HG40-0XB0	
CPU 1217C	1217 CPU DC/DC/DC	6ES7 217-1AG40-0XB0	

Article number	Article number	Article number	Article number	Article number	Article number	Shield plate
Footprint line reactor	Braking resistor side-mounted	Footprint braking resistor	Output reactor side-mounted	Footprint output reactor	Sine-wave filters	for Power Modules
6SE6400-3CC00-2AD3	6SL3201-0BE14-3AA0	6SE6400-4BD11-0AA0	6SL3202-0AE16-1CA0	6SE6400-3TC00-4AD2	6SE6400-3TD00-4AD0	included
6SE6400-3CC00-4AD3	6SL3201-0BE14-3AA0	6SE6400-4BD11-0AA0	6SL3202-0AE16-1CA0	6SE6400-3TC00-4AD2	6SE6400-3TD00-4AD0	included
6SE6400-3CC00-4AD3	6SL3201-0BE14-3AA0	6SE6400-4BD11-0AA0	6SL3202-0AE16-1CA0	6SE6400-3TC00-4AD2	6SE6400-3TD00-4AD0	included
6SE6400-3CC00-6AD3	6SL3201-0BE14-3AA0	6SE6400-4BD11-0AA0	6SL3202-0AE16-1CA0	6SE6400-3TC00-4AD2	6SE6400-3TD00-4AD0	included
Drives Options Partner ⁸	6SL3201-0BE21-0AA0	Drives Options Partner ⁸	6SL3202-0AE16-1CA0			included
Drives Options Partner ⁸	6SL3201-0BE21-0AA0	Drives Options Partner ⁸	6SL3202-0AE18-8CA0			included
Drives Options Partner ⁸	6SL3201-0BE21-0AA0	Drives Options Partner ⁸	6SL3202-0AE18-8CA0			included
Drives Options Partner ⁸	6SL3201-0BE21-8AA0	Drives Options Partner ⁸	6SL3202-0AE21-8CA0			included
Drives Options Partner ⁸	6SL3201-0BE21-8AA0	Drives Options Partner ⁸	6SL3202-0AE21-8CA0			included
Drives Options Partner ⁸	6SL3201-0BE23-8AA0		6SL3202-0AE23-8CA0			included
Drives Options Partner ⁸	6SL3201-0BE23-8AA0		6SL3202-0AE23-8CA0			included
Drives Options Partner ⁸	6SL3201-0BE23-8AA0		6SL3202-0AE23-8CA0			included
	JJY: 023422620001		6SE6400-3TC07-5ED0			included
	JJY: 023424020001		6SE6400-3TC07-5ED0			included
	JJY: 023424020001		6SE6400-3TC07-5ED0			included
	JJY: 023434020001		6SE6400-3TC14-5FD0			included
	JJY: 023434020001		6SE6400-3TC14-5FD0			included
	JJY: 023454020001		6SE6400-3TC14-5FD0			included
	JJY: 023454020001		6SE6400-3TC14-5FD0			included
	JJY: 023464020001		6SL3000-2BE32-1AA0			included
	JJY: 023464020001		6SL3000-2BE32-6AA0			included

Accessories						
Operator pan		Article number	Training	Article number		
BOP-2	Basic Operator Panel	6SL3255-0AA00-4CA1	Training case SINAMICS G120C PN FSA with motor and panels	6AG1067-2AA00-0AA0		
IOP	Intelligent Operator Panel	6SL3255-0AA00-4JA1	Starter kits SINAMICS G120C quick and convenient implemantation of drive tasks on TIA Portal (PROFINET; 0,55 kW; frame size FSAA) including control panel BOP-2 siemens.com/sinamics-starter-kits	6SL3200-0AE31-0AA0 (without filter) 6SL3200-0AE30-0AA0 (with Class A line filter)		
 ¹ LO = Low Overload (continuous operation) ² HO = High Overload (cyclic duty) ³ FSAA to FSC available with PROFINET, PROFIBUS, EtherNet/IP, USS/Modbus RTU FSD to FSF available with PROFINET and EtherNet/IP 			⁵ The continuous output current is not reduced when using the overload capability			
			⁶ Available in the 1st half of 2017			
			⁷ An unfiltered power module is required for use of the external Class B line filter			
P = SUB-D	= RS485 with USS/Modbus RTU = SUB-D with PROFIBUS DB = PROFINET; EtherNet/IP		⁸ For detailed information please refer to siemens.com/drives-options-partner			
⁴ For detailed information on maintaining interference classes, refer to the product documentation			For detailed and further information about converter please refer to Catalog D31 or th web page: mall.industry.siemens.com			

There 's more to it:

siemens.com/ids

Discover in detail how Integrated Drive Systems boost your competitive edge and improve your time to profit.

Integrated Drive Systems to go: Visit our mobile site!



Follow us on: www.twitter.com/siemensindustry www.youtube.com/siemens

Published by Siemens AG 2016

Digital Factory P.O. Box 31 80 91050 Erlangen, Germany

Subject to changes without prior notice Article No. E80001-A360-P210-V7-7600 Printed in Germany Dispo 21500

WÜ/1000173743 WS 11167.0

The information given in this document only contains general descriptions and/or performance features which may not always specifically reflect those described, or which may undergo modification in the course of further development of the products. The requested performance features are binding only when they are expressly agreed upon in the concluded contract.

For the secure operation of Siemens products and solutions, it is necessary to take suitable preventive action (e.g. cell protection concept) and integrate each component into a holistic, stateofthe-art industrial security concept. Third-party products that may be in use should also be considered.

For more information about industrial security, visit

http://www.siemens.com/industrialsecurity

Contact person